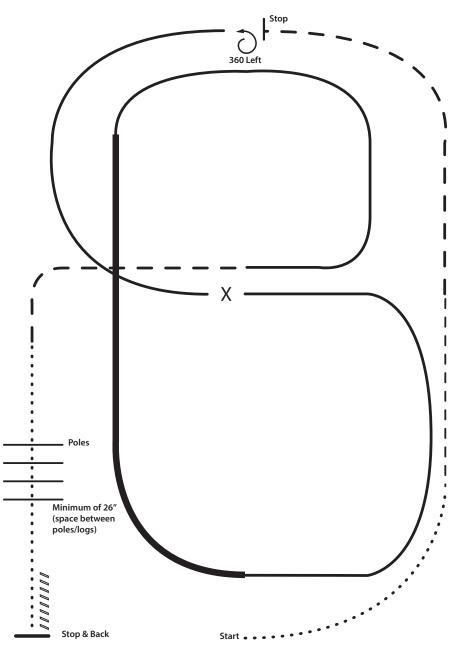
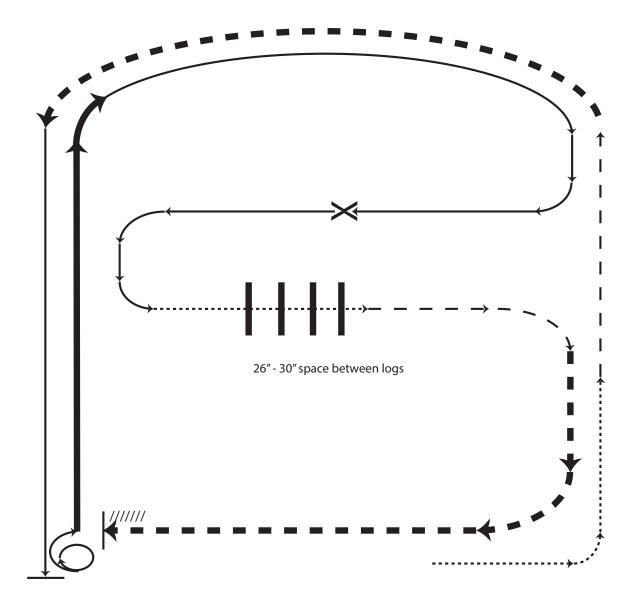
HA Books

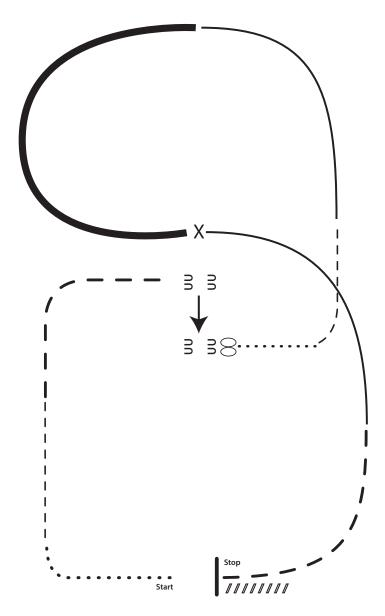
Ranch Riding Patterns



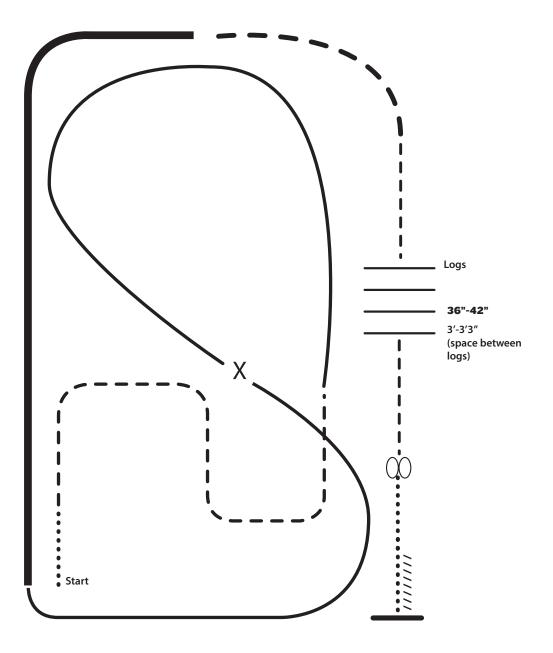
- I. Walk
- 2. Trot
- 3. Extend the trot, at the top of the arena, stop
- 4. 360 degree turn to the left
- 5. Left lead I/2 circle, lope to the center
- 6. Change leads (simple or flying)
- 7. Right lead I/2 circle
- 8. Extended lope up the long side of the arena (right lead)
- 9. Collect back to a lope around the top of the arena and back to center
- IO. Break down to an extended trot
- II. Walk over poles
- I2. Stop and back



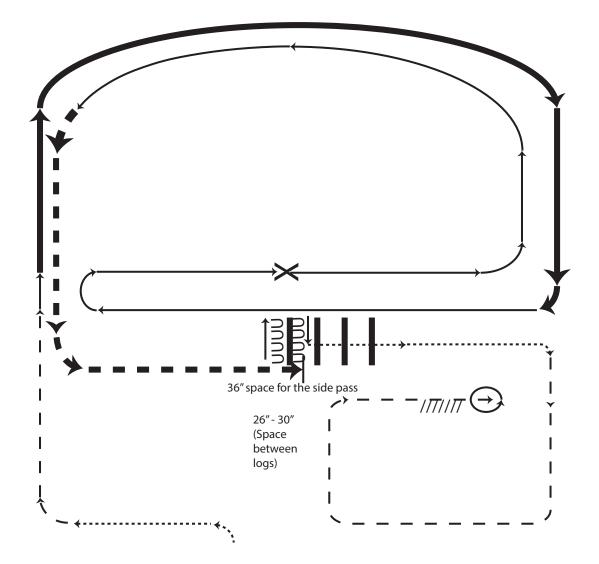
- I. Walk
- 2. Trot
- 3. Extended trot
- 4. Left lead lope
- 5. Stop, I I/2 turn right
- 6. Extended lope
- 7. Collect to working lope-right lead
- 8. Change leads (simple or flying)
- 9. Walk
- 10. Walk over logs
- II. Trot
- I2. Extended trot
- 13. Stop and back



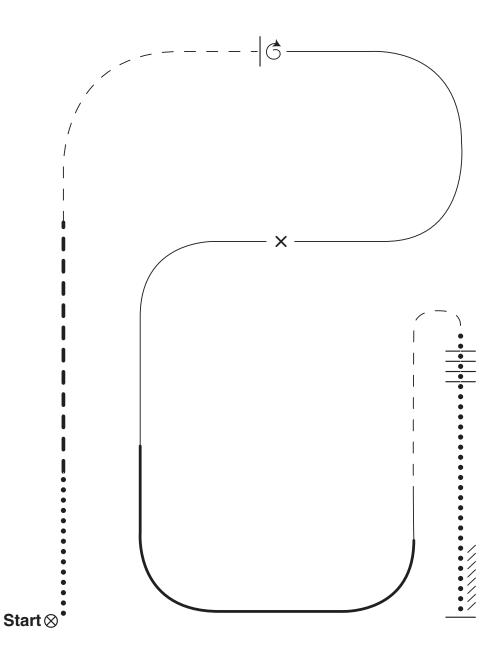
- I. Walk to the left around corner of the arena
- 2. Trot
- 3. Extend alongside of the arena and around the corner to center
- 4. Stop, side pass right
- 5. 360 degree turn each direction (either way lst)
- 6. Walk
- 7. Trot
- 8. Lope left lead
- 9. Extend the lope
- IO. Change leads (simple or flying)
- II. Collect to the lope
- I2. Extend Trot
- 13. Stop and back



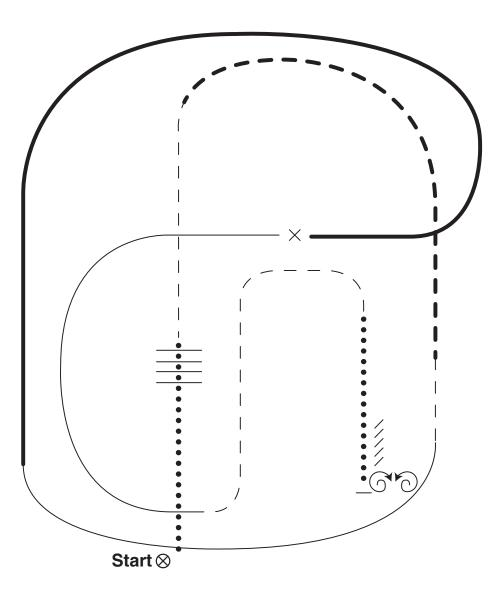
- I. Walk
- 2. Trot serpentine
- 3. Lope left lead around the end of the arena and then diagonally across the arena
- 4. Change leads (simple or flying) and
- 5. Lope on the right lead around end of the arena
- 6. Extend lope on the straight away and around corner to the center of the arena
- 7. Extend trot around corner of the arena
- 8. Collect to a trot
- 9. Trot over logs
- 10. Stop, do 360 degree turn each direction (either direction 1st) (L-R or R-L)
- II. Walk, stop and back



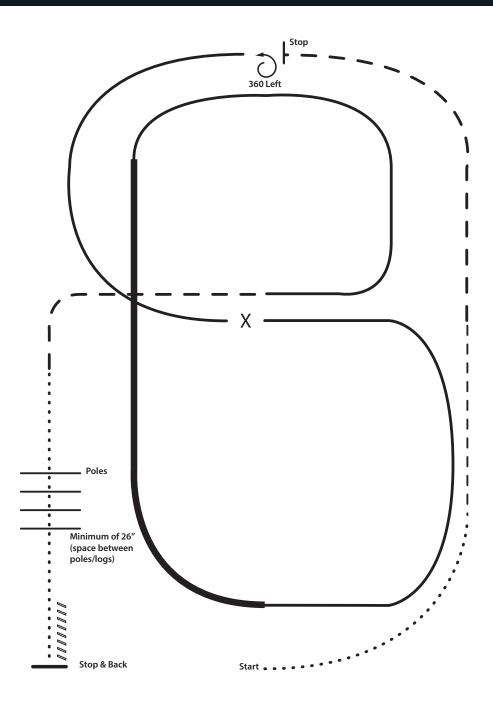
- I. Walk
- 2. Trot
- 3. Extended lope-right lead
- 4. Lope-right lead
- 5. Change leads (simple or flying)
- 6. Lope left lead
- 7. Extended trot
- 8. Stop, side pass left, side pass right, I/2 way
- 9. Walk over logs
- 10. Walk
- II. Trot square
- I2. Stop, 360° turn left, back



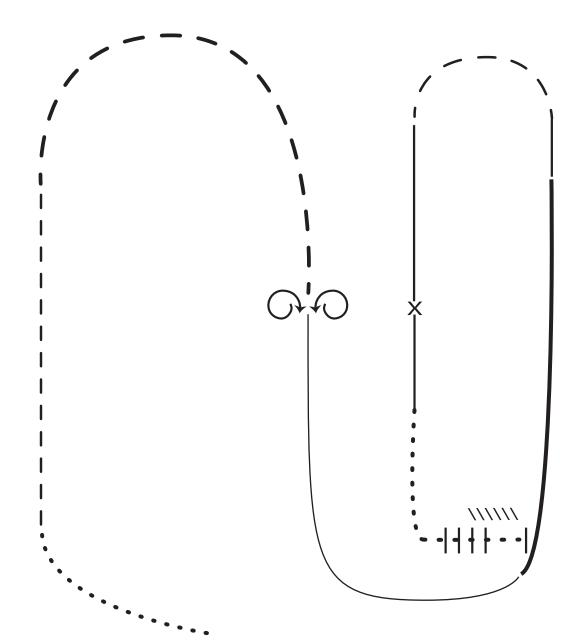
- I. Walk
- 2. Extended trot
- 3. Trot
- 4. Stop, 360 right
- 5. Lope right lead
- 6. Change leads
- 7. Lope left lead
- 8. Extended lope, collect
- 9. Trot
- 10. Walk over logs
- II. Walk
- 12. Stop and back



- I. Walk and walk over logs
- 2. Trot
- 3. Extended trot; collect to trot
- 4. Lope right lead
- 5. Extended lope
- 6. Change leads (simple or flying)
- 7. Lope left lead
- 8. Trot
- 9. Walk
- Stop; 360 degrees in both directions (either way first); back 2 horse lengths
- II. Exit at a walk or trot

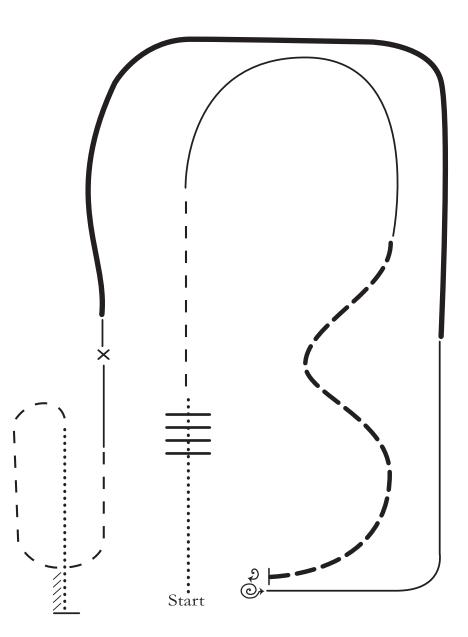


- I. Walk
- 2. Trot
- 3. Extend the trot, at the top of the arena ,stop
- 4. 360 degree turn to the left
- 5. Left lead I/2 circle, lope to the center
- 6. Change leads (simple or flying)
- 7. Right lead I/2 circle
- 8. Extended lope up the long side of the arena (right lead)
- 9. Collect back to a lope around the top of the arena and back to center
- IO. Break down to an extended trot
- II. Walk over poles
- I2. Stop and back

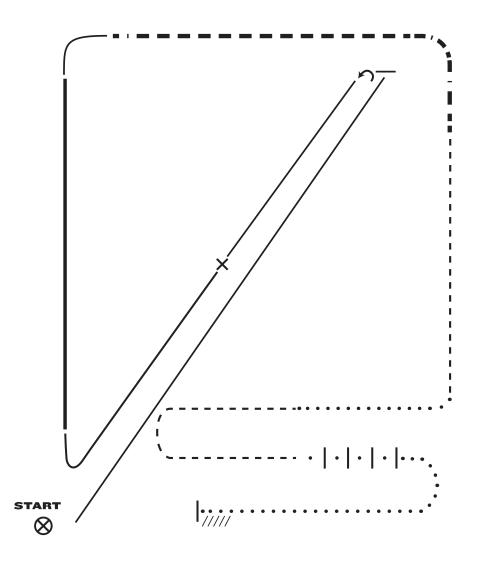


START

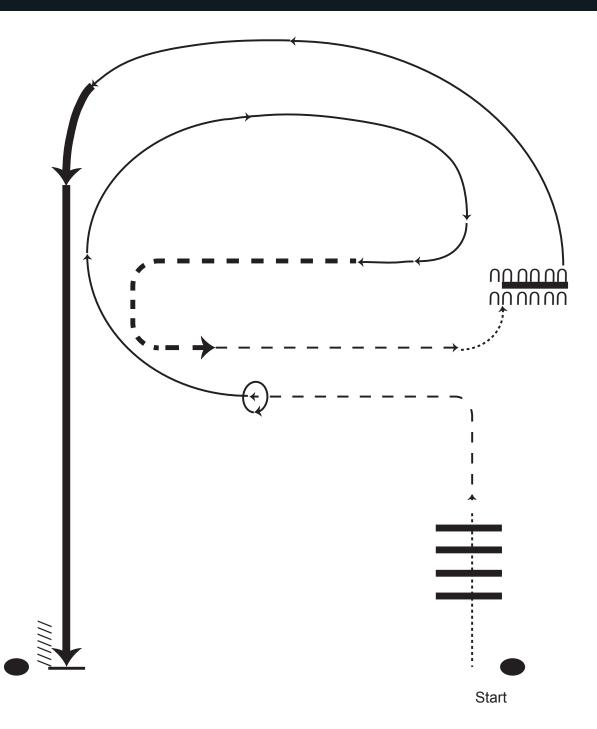
- I. Walk
- 2. Trot
- 3. Extended trot
- 4. 360 both ways, either way first
- 5. Left lead lope
- 6. Extended lope, collect to a lope
- 7. Trot
- 8. Right lead lope
- 9. Change leads and lope approximately 30 feet
- 10. Walk
- II. Walk over logs
- 12. Stop and back
- 13. Exit at walk or trot



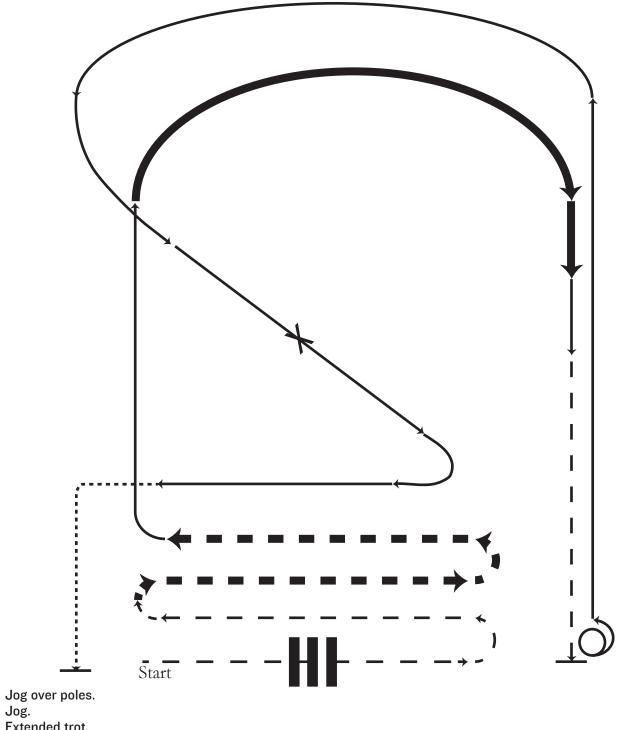
- I. Walk
- 2. Walk over logs
- 3. Trot
- 4. Right lead lope
- 5. Serpentine at extended trot, stop
- 6. 360° right, I I/2 left
- 7. Left lead lope
- 8. Extended lope around end
- 9. Slow to the lope, change leads
- IO. Trot
- II. Walk
- I2. Stop and back



- I. Right lead lope up arena
- 2. Stop and roll back to the left
- 3. Left lead lope down the arena
- 4. Change leads and continue loping around corner
- 5. Extended lope up arena, collect
- 6. Extended trot
- 7. Trot
- 8. Walk
- 9. Trot
- 10. Walk over logs
- II. Walk
- I2. Stop and back



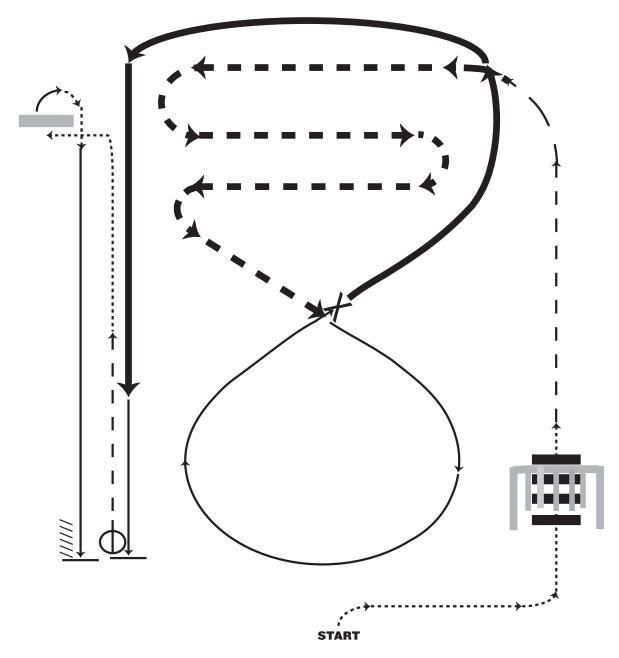
- I. Walk
- 2. Walk over logs.
- 3. Trot
- 4. Stop 360° turn to the right.
- 5. Right lead lope.
- 6. Extended trot.
- 7. Trot
- 8. Walk
- 9. Side pass right
- IO. Left lead lope.
- II. Extended lope
- 12. Stop and back.



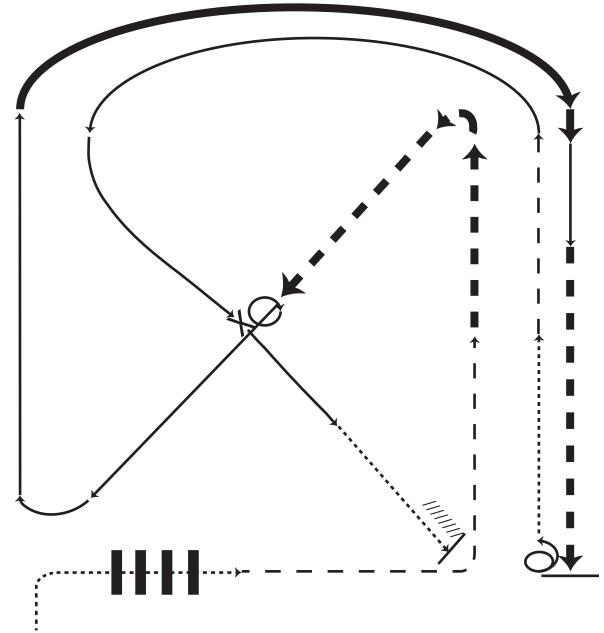
- 3. Extended trot.
- 4. Lope-right lead.
- 5. Extended lope-collect to lope.
- 6. Jog.

1. 2. Jog.

- 7. $1 \frac{1}{2}$ turns to the left.
- 8. Lope-left lead.
- 9. Change leads.
- 10. Lope-right lead.
- II. Walk.
- 12. Stop and back.

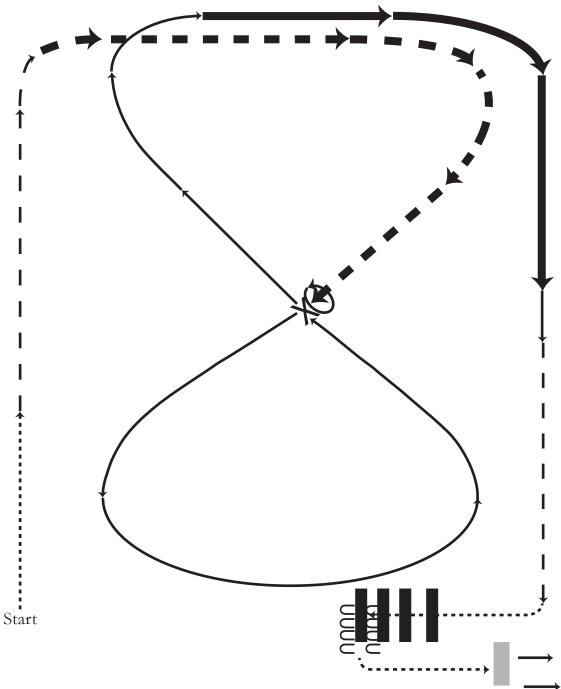


- I. I. Walk in and through brush and over logs.
- 2. 2. Jog.
- 3. 3. Extended trot back and forth and to center.
- 4. 4. Right lead-lope around end.
- 5. 5. Change leads.
- 6. 6. Extended lope around end and half way down along side. Collect to lope.
- 7. 7. Stop. I I/2 turn, either direction.
- 8. 8. Jog half way up arena.
- 9. 9. Walk half way and up to gate.
- 10. 10. Right hand-push gate.
- II. II. Walk away. Lope left lead.
- 12. 12. Stop and back.

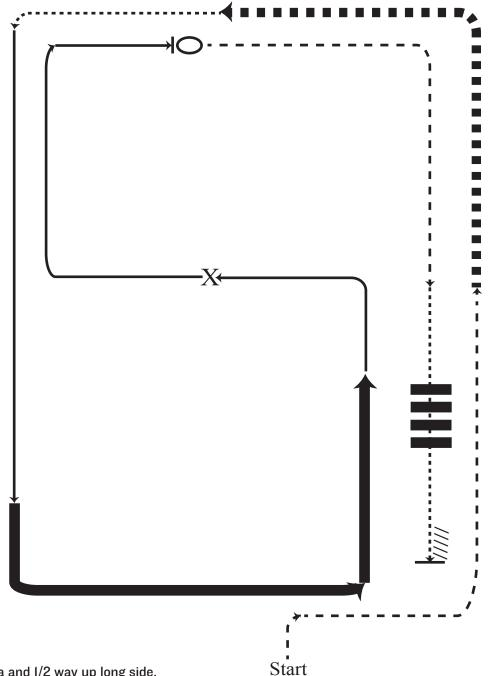


START

- I. Walk and walk over logs.
- 2. Jog.
- 3. Extended trot.
- 4. Stop. 360° turn to the right.
- 5. Lope-right lead.
- 6. Extended lope-collect to lope.
- 7. Extended trot.
- 8. Stop. I I/2 turns to the left.
- 9. Walk.
- 10. Jog.
- II. Lope-left lead.
- 12. Change leads.
- 13. Walk-stop and back.

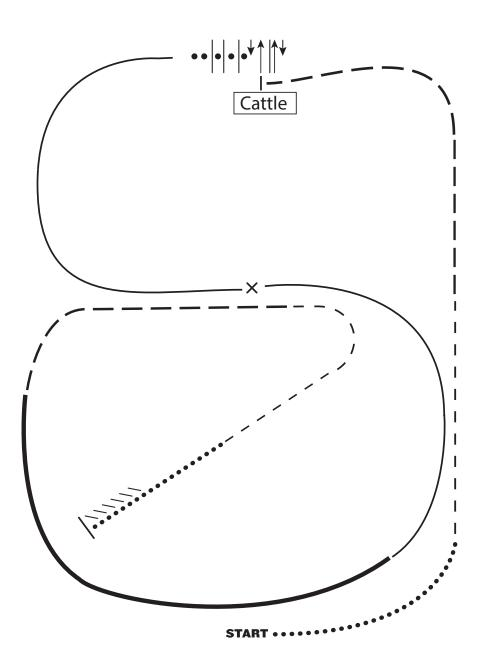


- I. Walk.
- 2. Jog.
- 3. Extended trot.
- 4. Stop. 360° turn to the left.
- 5. Lope-left lead.
- 6. Change leads.
- 7. Lope-right lead.
- 8. Extended lope, collect to a lope.
- 9. Jog.
- 10. Walk.
- II. Walk over logs and sidepass log. 180° turn to the left.
- 12. Walk to gate-right hand push.

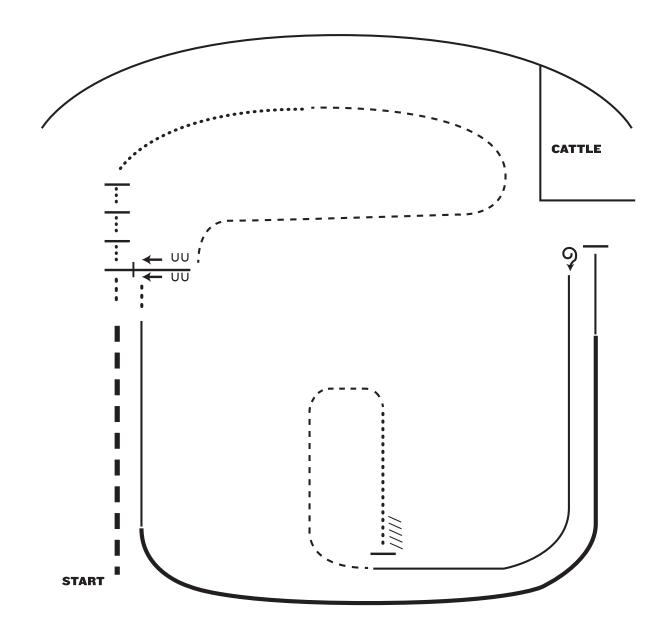


1. Jog in arena and I/2 way up long side.

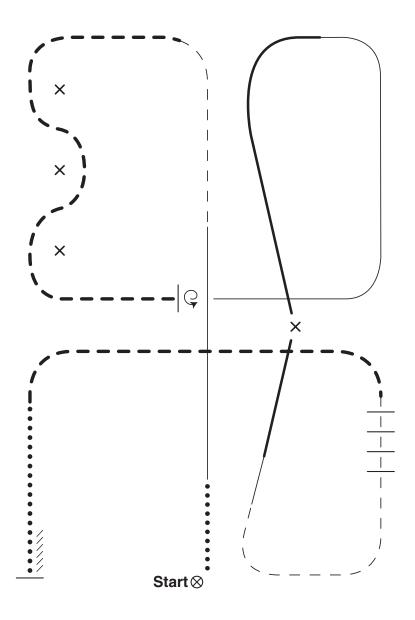
- 2. Extended trot around end and I/2 way across end.
- 3. Walk around end.
- 4. Lope on left lead down long side.
- 5. Extended lope around end and up arena before slowing to a
- 6. working lope.
- 7. Change leads.
- 8. Lope on right lead to I/2 way across end.
- 9. Stop. 360° turn either direction.
- IO. Jog around corner and I/2 way down long side.
- II. Walk, walk over logs and walk to end.
- I2. Stop and back I5 feet.



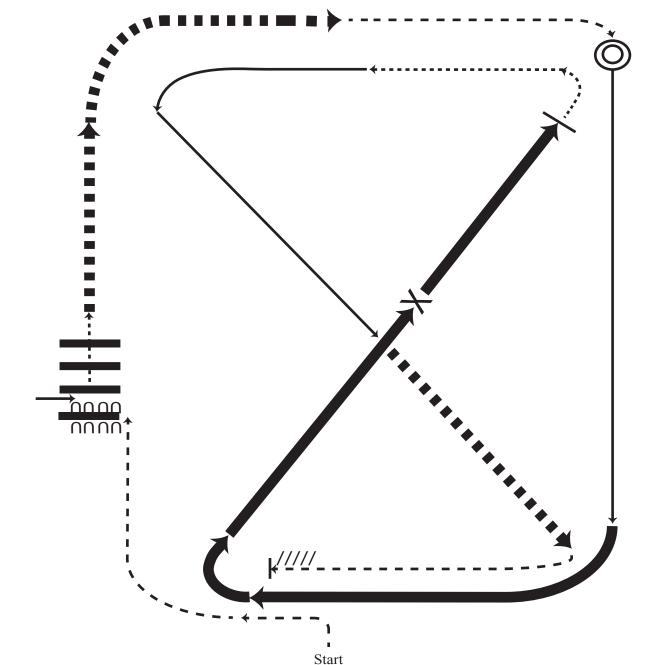
- I. Walk
- 2. Trot
- 3. Extended trot
- 4. Stop, sidepass right and I/2 way to the left
- 5. Walk over logs
- 6. Left lead lope
- 7. Change leads
- 8. Right lead lope
- 9. Extended lope
- IO. Extended trot
- II. Trot
- I2. Walk
- 13. Stop and back



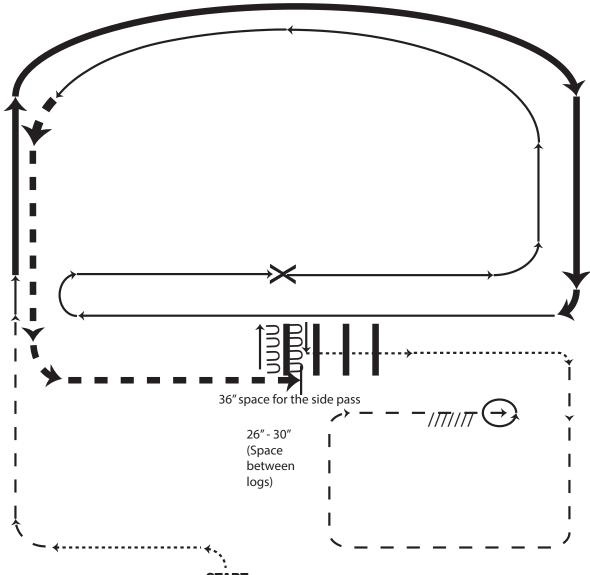
- I. Extended trot
- 2. Walk poles
- 3. Walk
- 4. Trot
- 5. Side pass right, walk over pole
- 6. Left lead lope
- 7. Extended lope, collect
- 8. Stop, I I/2 right turn
- 9. Right lead lope
- 10. Trot
- II. Walk
- I2. Stop and back



- I. Walk
- 2. Right lead lope
- 3. Trot
- 4. Extended trot
- 5. Stop, 360 left
- 6. Left lead lope
- 7. Extended lope
- 8. Change leads and continue in an extended lope, collect
- 9. Trot
- 10. Trot over poles
- II. Extended trot
- 12. Walk
- 13. Stop and back

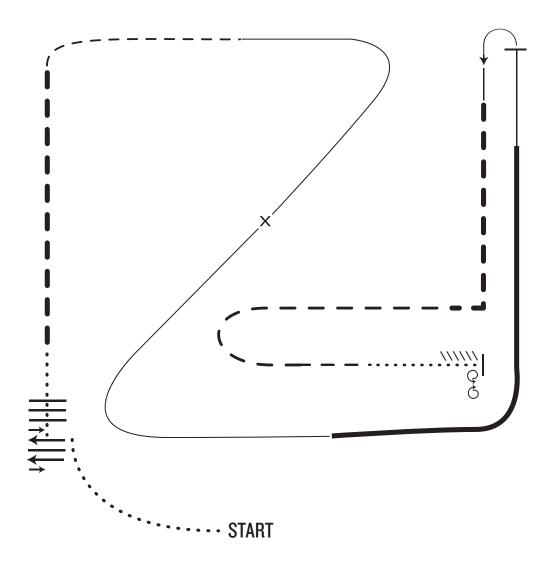


- I. Jog in and up long side, stop.
- 2. Side pass left across first log. Side pass I/2 way to the right.
- 3. Walk across logs.
- 4. Extended jog around corner and I/2 way across end.
- 5. Jog around corner.
- 6. 360° turn either direction. 360° turn the opposite direction.
- 7. Lope on right lead down the long side.
- 8. 8. Extended lope around the end and across the arena.
- 9. Change leads, continuing to extend the lope.
- IO. Stop. Hesitate walk I/2 way across end.
- II. Lope on the left lead, crossing the arena.
- I2. Extend the trot to the end.
- 13. Jog across end.
- I4. Stop and back.

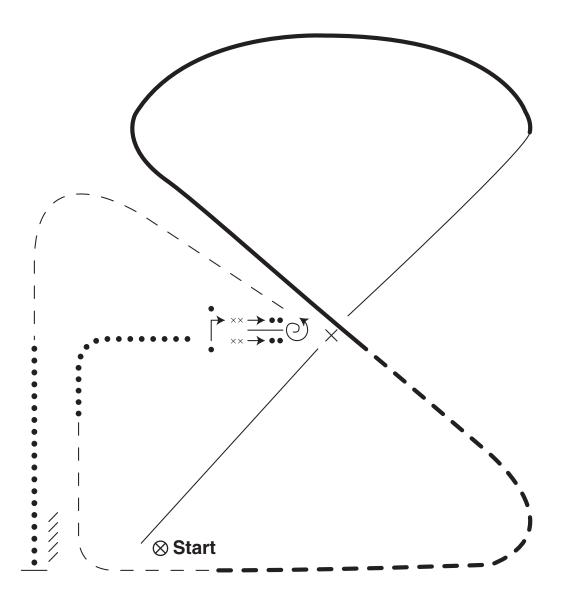


START

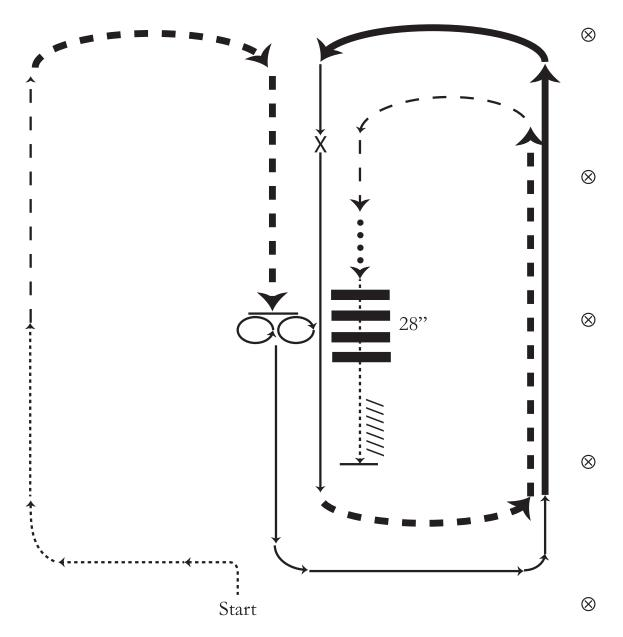
- I. Walk
- 2. Trot
- 3. Extended lope-right lead
- 4. Lope-right lead
- 5. Change leads (simple or flying)
- 6. Lope left lead
- 7. Extended trot
- 8. Stop, side pass left, side pass right, I/2 way
- 9. Walk over logs
- 10. Walk
- II. Trot square
- 12. Stop, 360° turn left, back



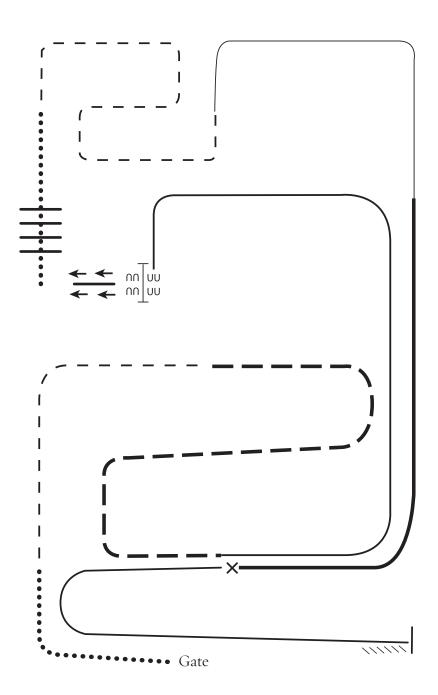
- I. Walk
- 2. Side pass left across log
- 3. and I/2 way to the right
- 4. Walk over logs
- 5. Extended trot
- 6. Trot
- 7. Right lead lope
- 8. Change leads
- 9. Left lead lope
- 10. Extended lope with a definite collection to a lope before stopping
- II. Stop and rollback left, lope approximately 20 feet
- I2. Extended trot around corner
- 13. Trot
- 14. Walk
- 15. Stop and back
- 16. 360 turn each way, either way first
- 17. Exit at a walk or trot



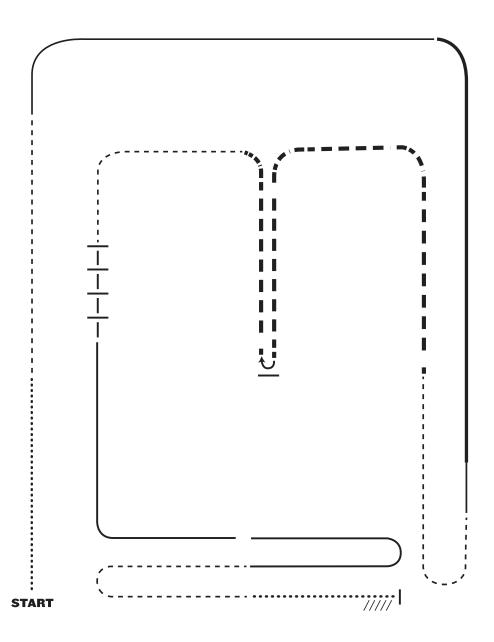
- I. Right lead lope
- 2. Change leads (simple or flying)
- 3. Left lead lope
- 4. Extended lope
- 5. Extended trot
- 6. Trot
- 7. Walk
- 8. Right hand push gate
- 9. Side pass log left
- 10. 270 degree turn to left
- II. Trot
- 12. Walk
- 13. Stop and back 2 horse lengths
- 14. Exit at a walk or trot



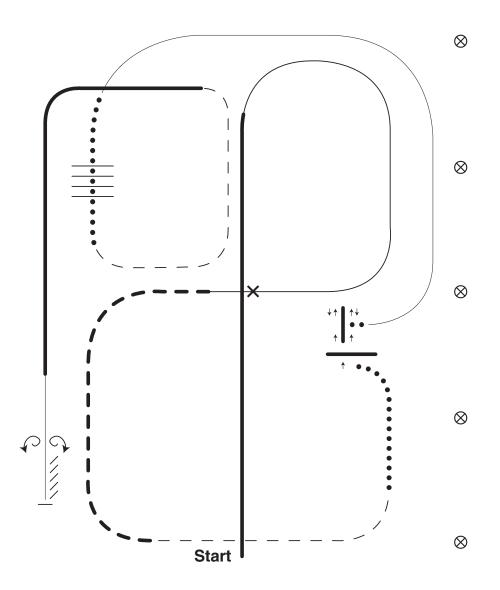
- I. Walk
- 2. Trot
- 3. Extended trot
- 4. Stop; 360° turn each direction. Either direction first
- 5. Lope-left lead around end
- 6. Extended lope
- 7. Collect to lope and change leads
- 8. Lope-right lead
- 9. Extended trot
- 10. Trot
- II. Walk and walk over logs; Continue walking
- 12. Stop and back 15 feet



- I. Walk
- 2. Trot
- 3. Extended trot
- 4. Left lead lope; stop
- 5. Right hand push gate
- 6. Sidepass left
- 7. Walk over logs
- 8. Trot corners
- 9. Right lead lope
- 10. Extended lope
- II. Change leads
- 12. Left lead lope
- 13. Stop and back

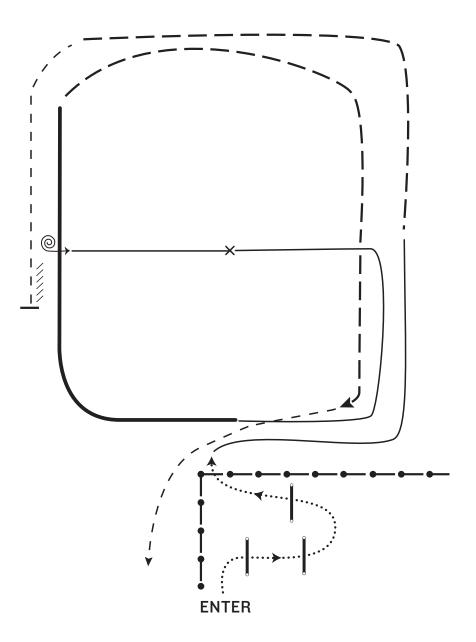


- I. Walk
- 2. Trot
- 3. Right lead lope
- 4. Extended lope, collect
- 5. Trot
- 6. Extended trot
- 7. Stop, right rollback
- 8. Extended trot, collect to trot
- 9. Trot logs
- 10. Left lead lope
- II. Change leads
- 12. Right lead lope
- 13. Trot
- 14. Walk
- 15. Stop and back

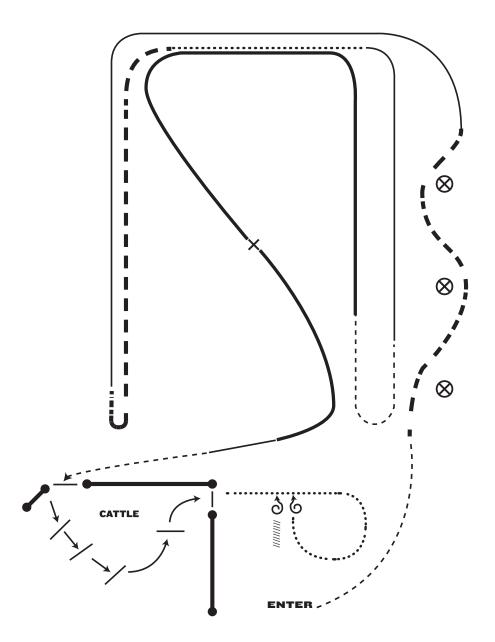


- I. Extended lope on right lead
- 2. Lope right lead
- 3. Change Leads
- 4. Extended Trot
- 5. Trot
- 6. Walk to gate
- 7. Right hand push gate
- 8. Side Pass left and I/2 way to right
- 9. Walk across log and lope on left lead
- 10. Walk

- II. Walk over logs
- 12. Trot
- I3. Extend lope (left lead), collect to lope
- 14. Stop and back
- 15. 360 both directions (either direction first)
- 16. Exit



- Enter cattle pen and walk over logs 1.
- Right hand push gate
 Lope on left lead
- 4. Extended trot
- Trot past center; stop 5.
- Back to center, 2 1/4 turns left 6.
- Lope left lead, change leads 7.
- Right lead lope 8.
- 9. Extended lope
- IO. Extended trot
- II. Trot to exit gate



- Trot
- Extended trot through shrubs

- l. 2. 3. 4. 5. 6. 7. 8.
- Left lead lope Extended trot Walk Right lead lope
- Trot
- Extended lope Change leads, continue extended lope, collect to a lope 9.
- IO. Trot
- 11. Left hand push gate into pen
- 12. Walk over poles
- I3. Right hand push gate out of pen
- 14. Walk
- 15. 360 right, 360 left, back