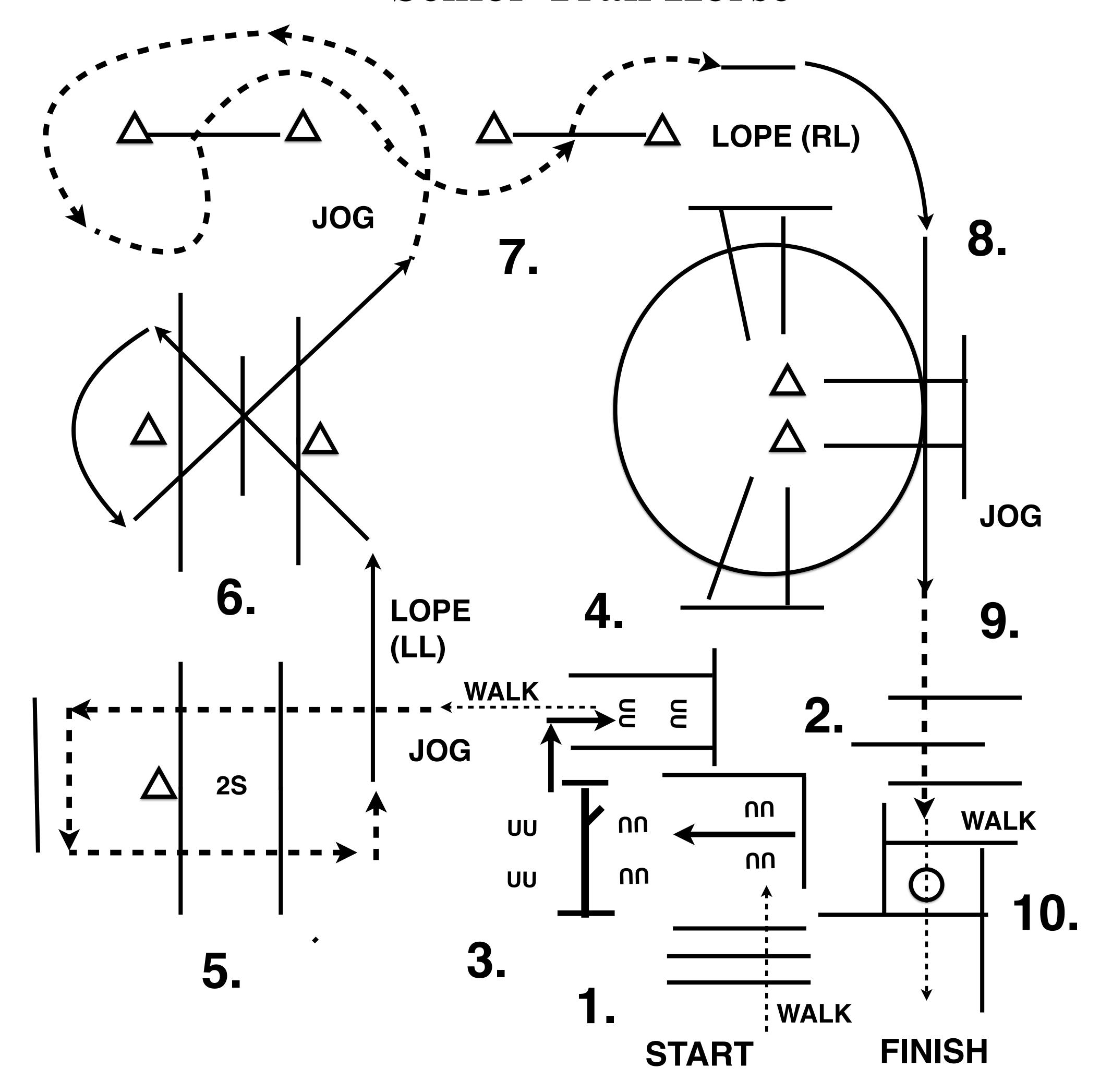
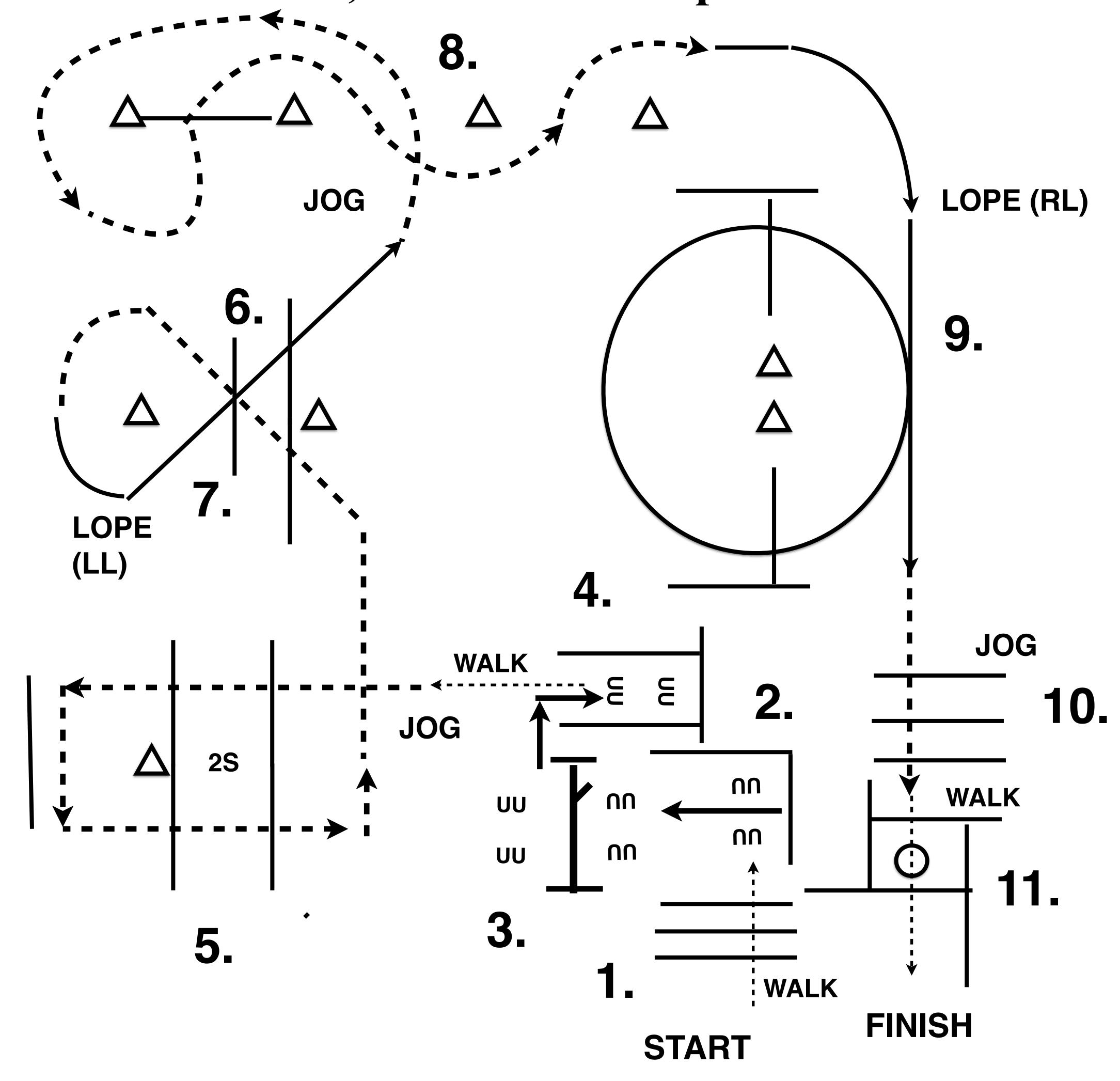
# Ride of America 2018 Show 1/2 Senior Trail Horse



- 1. WALK OVER POLES, BETWEEN POLES.
- 2. SIDE PASS LEFT TO GATE.
- 3. GATE: LH OPEN, RIDE THRU CLOSE GATE.
- 4. BACK BETWEEN POLES, WALK FORWARD.
- 5. JOG OVER POLES UP AND TURN LEFT AND BACK.
- 6 LOPE OVER POLES (LL)
- 7. BREAK TO THE JOG, JOG THRU SERPENTINE, JOG OVER POLES.
- 8. LOPE OVER POLES (RL)
- 9. JOG OVER POLES, STOP IN GAP BEFORE BOX.
- 10. WALK INTO BOX, EXECUTE A 360 TURN EITHER WAY, WALK OUT BOX.

# Ride of America 2018 Show 1/2

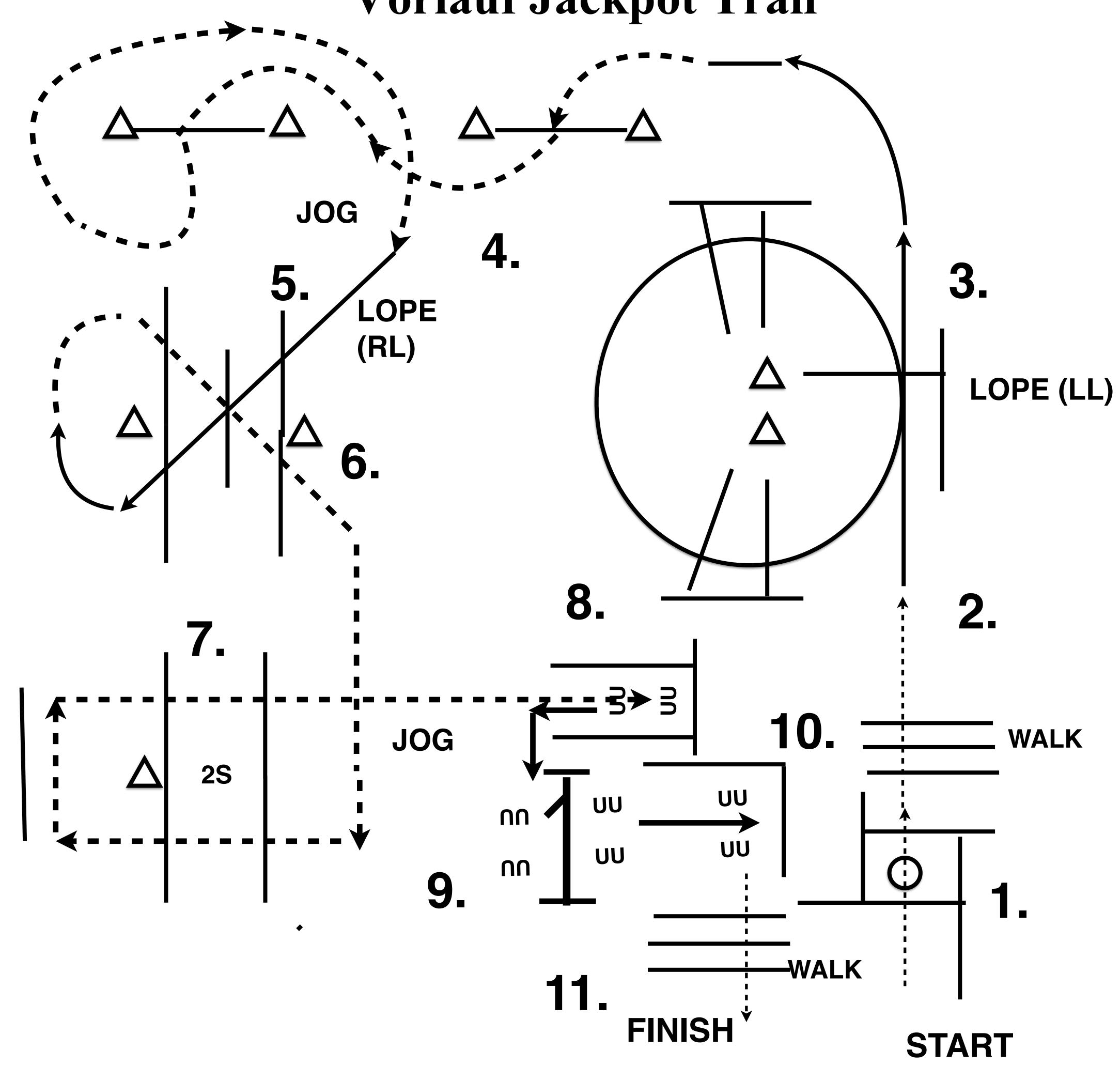
## L1 Amateur, L1 Youth L1 Open Trail Horse



- 1. WALK OVER POLES, BETWEEN POLES.
- 2. SIDE PASS LEFT TO GATE.
- 3. GATE: LH OPEN, RIDE THRU CLOSE GATE.
- 4. BACK BETWEEN POLES, WALK FORWARD.
- 5. JOG OVER POLES UP AND TURN LEFT AND BACK.
- 6 JOG DIAGONALE POLES
- 7. LOPE LEFT LEAD OVER DIAGONALE POLES
- 8. JOG SERPENTINE
- 9. LOPE OVER POLES (RL)
- 10. JOG OVER POLES, STOP IN GAP BEFORE BOX.
- 11. WALK INTO BOX, EXECUTE A 360 TURN EITHER WAY, WALK OUT BOX.

# Ride of America 2018 Show 1/2 Amateur, Youth Trail Horse

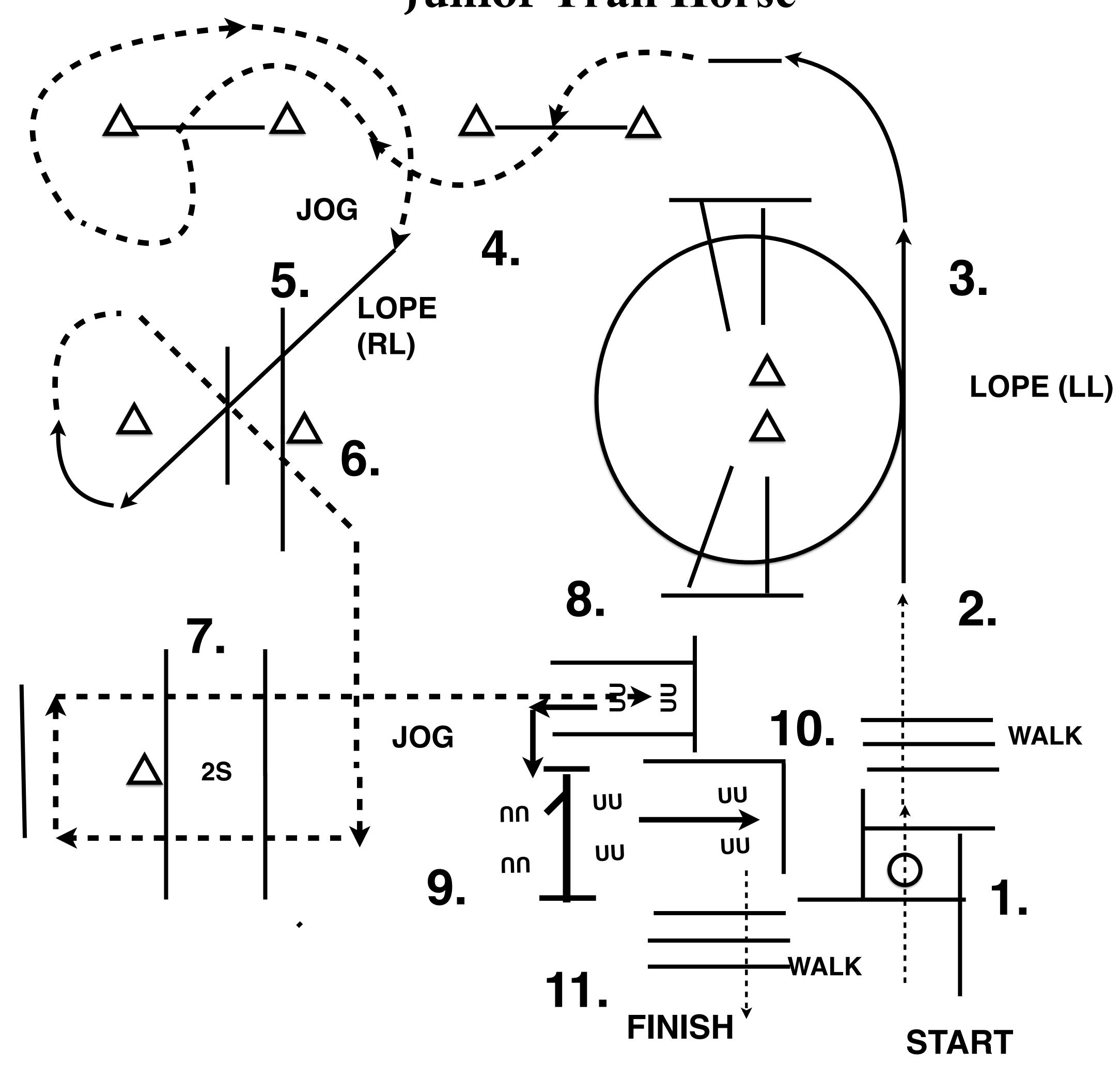
# Vorlauf Jackpot Trail



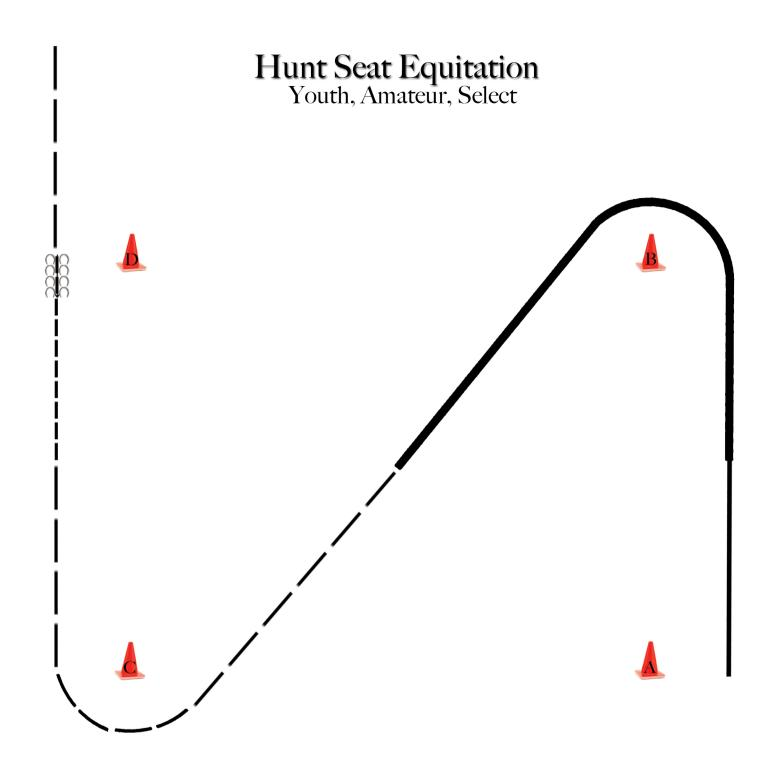
- 1. WALK INTO BOX, EXECUTE A 360 TURN EITHER WAY, WALK OUT BOX.
- 2. WALK OVER POLES
- 3. LOPE LEFT LEAD OVER POLES
- 4. JOG SERPENTINE
- 5. LOPE RIGHT LEAD OVER DIAGONALE POLES
- 6. JOG OVER POLES
- 7. CONTINUE TO JOG OVER POLES AND INTO CHUTE
- 8. BACK UP TO GATE
- 9. WORK GATE RIGHT HAND
- 10. SIDE PASS LEFT
- 11. WALK OVER POLES

# Ride of America 2018 Show 1/2

Junior Trail Horse



- 1. WALK INTO BOX, EXECUTE A 360 TURN EITHER WAY, WALK OUT BOX.
- 2. WALK OVER POLES
- 3. LOPE LEFT LEAD OVER POLES
- 4. JOG SERPENTINE
- 5. LOPE RIGHT LEAD OVER DIAGONALE POLES
- 6. JOG OVER POLES
- 7. CONTINUE TO JOG OVER POLES AND INTO CHUTE
- 8. BACK UP TO GATE
- 9. WORK GATE RIGHT HAND
- 10. SIDE PASS LEFT
- 11. WALK OVER POLES

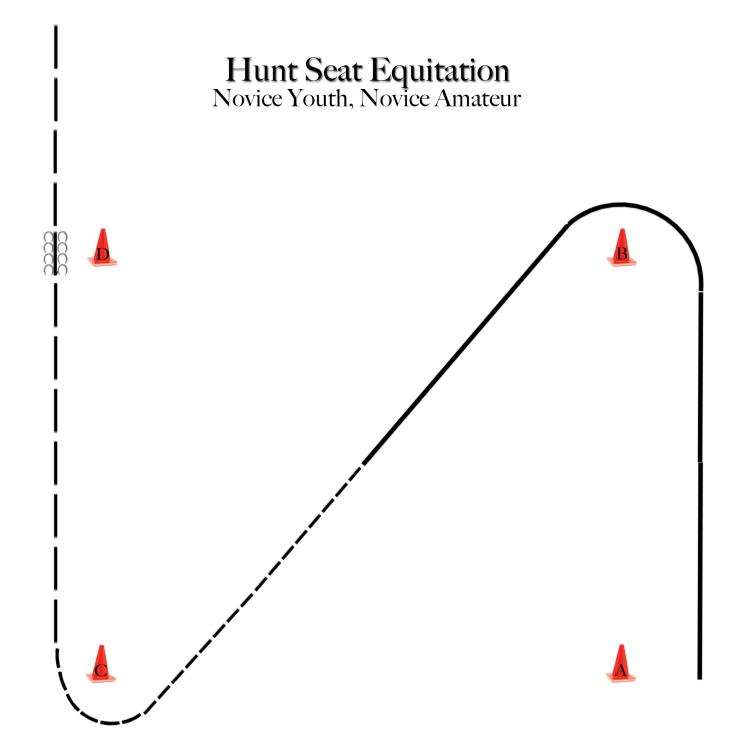


### Instructions

- 1) Canter left lead halfway to B
- 2) Hand gallop to and around B
- 3) Between B and C, break to the trot on the left diagonal
- 4) Sitting trot halfway between C and D
  5) At D, stop and back
  6) Exit at the trot

Lei	gend
Walk	
Sitting Trot	
Trot	——
Canter	
Back	<u> </u>

Simons



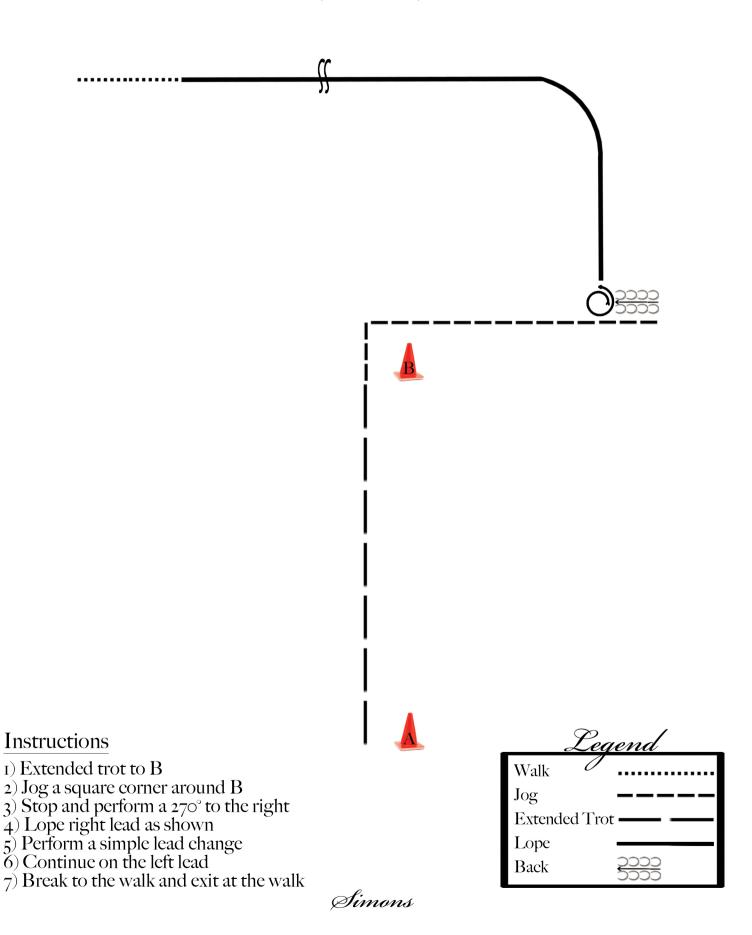
### Instructions

- 1) Canter left lead to and around B
- 2) Between B and C, break to the sitting trot
- 3) After C, posting trot on the left diagonal to D
- 4) At D, stop and back 5) Exit at the trot

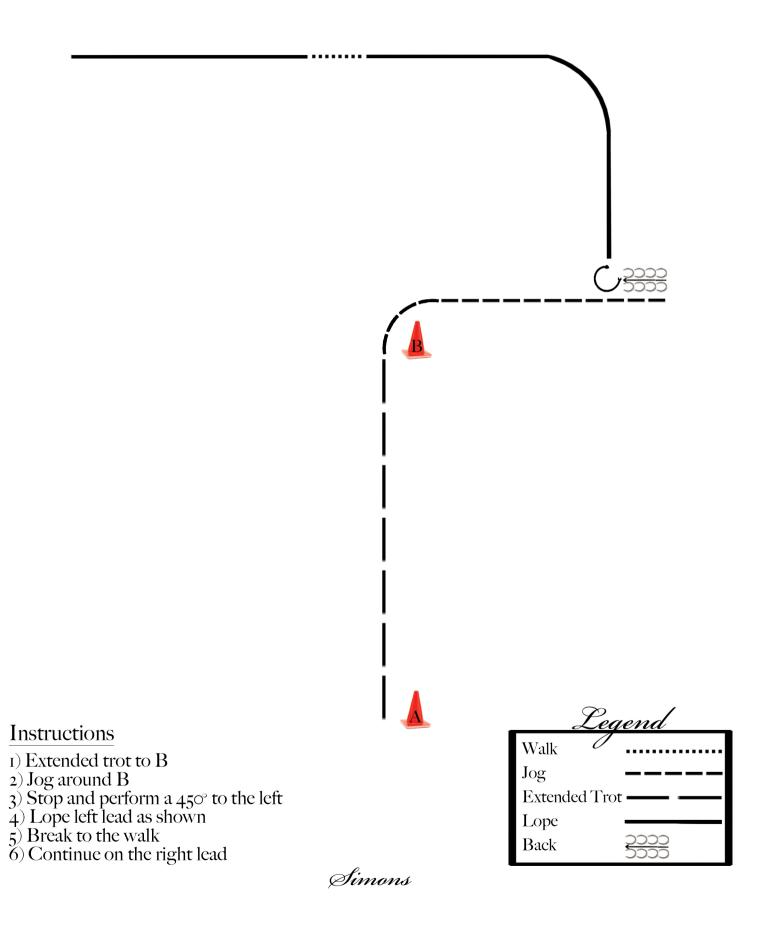
Lei	gend
Walk 0	
Sitting Trot	
Trot	——
Canter	
Back	<u> </u>



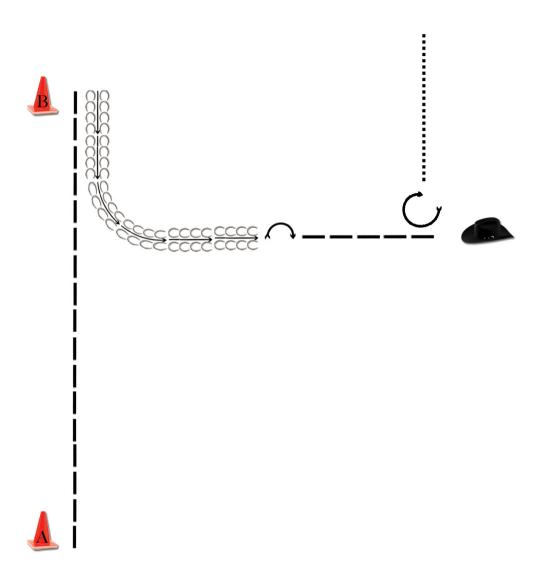
## Western Horsemanship Youth, Amateur, Select



## Western Horsemanship Novice Youth, Novice Amateur



## Showmanship at Halter Youth & Amateur

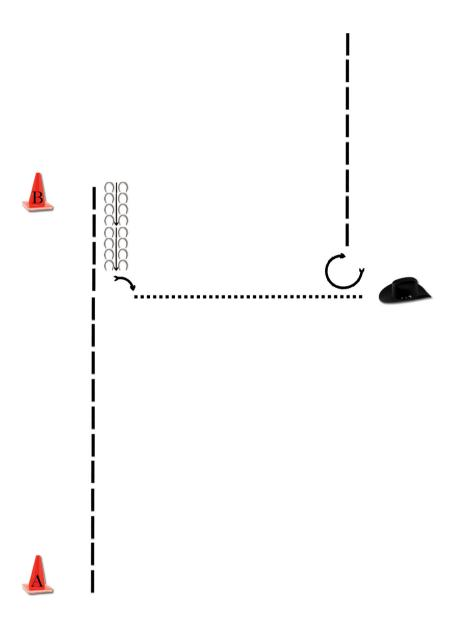


#### Instructions

Be Ready at Marker A

- I) Trot to B
- 2) Back halfway to judge as shown
- 3) Execute a 180° turn and trot to judge
- 4) When dismissed, perform a 270° turn and exit at a walk

## Showmanship at Halter Novice

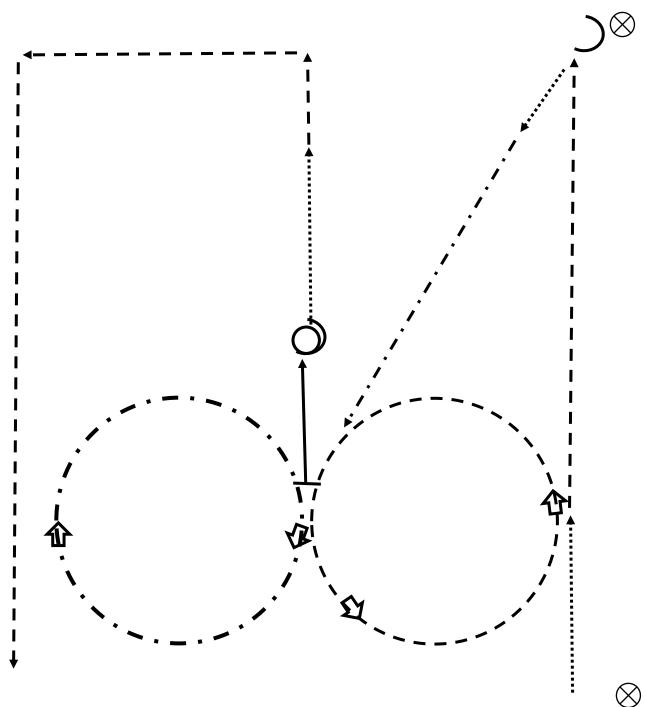


#### Instructions

Be Ready at Marker A

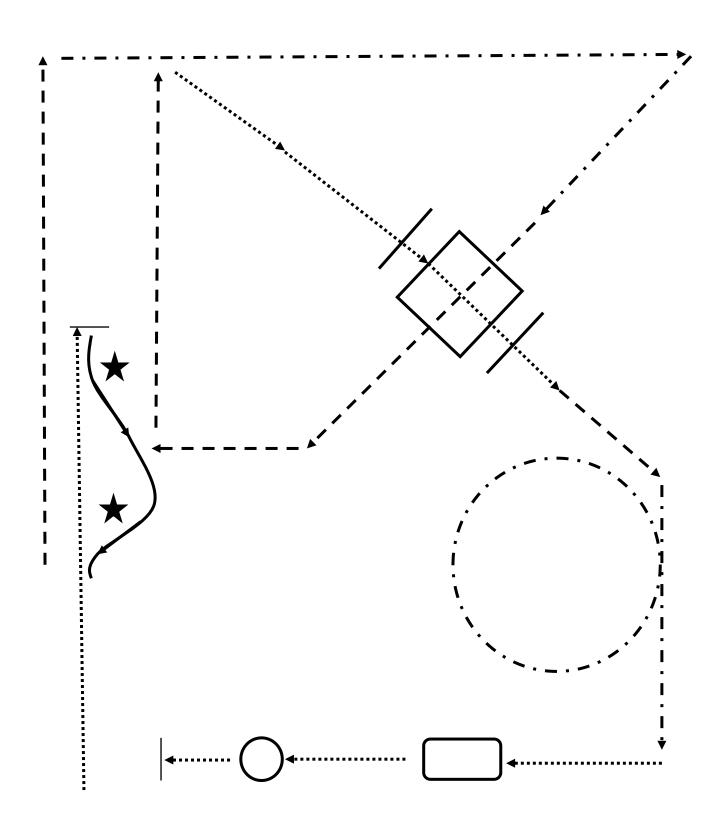
- 1) Trot to B
- 2) Back until even with judge
- 3) Perform a 90° turn and walk to judge
- 4) When dismissed, perform a 270 turn and exit at a trot

## Western Horsemanship



- 1. Walk & Jog across arena
- 2. Stop & 2/3 turn on the hind to the right
- 3. Walk & extended Jog across arena
- 4. Circle to the left in jog & circle to the right in extended jog
- 5. Stop and back
- 6. 1½ turn on the hind to the left & walk
- 7. Jog a square towards exit

## Para-Horse/Ranch Riding



- 1. Walk, stop & back slalom
- 2. Trot
- 3. Extended trot
- 4. Trot & trot over poles
- 5. Trot corners

- 6. Walk & walk over (elevated) poles
- 7. Trot
- 8. Extended trot & circle
- 9. Walk & walk over bridge
- 10. Walk, 360° turn each way, walk & stop